

# PSE Technology Corporation SPECIFICATION FOR APPROVAL

CUSTOMER	
NOMINAL FREQUENCY	38.400000 MHz
PRODUCT TYPE	TYPE FL 3.2x2.5 SEAM SEALED CRYSTAL
SPEC. NO. ( P/N )	FL384WFIN1
CUSTOMER P/N	
ISSUE DATE	June 23, 2016
VERSION	A

APPROVED	PREPARED	QA
Brenda	Clane	Dong Jang
APPROVED BY	APPROVED BY CUSTOMER:	
Please return one copy v	vith approval to PSE-TW	

## **PSE Technology Corporation**

No.2, Tzu-Chiang 5th Rd, Chung Li Industrial Park, Chung Li City, Taoyuan County, Taiwan (R.O.C.)

TEL: 886-3-451-8888 FAX: 886-3-461-3865

http://www.saronix-ecera.com.tw

\*Pb-free

\*RoHS Compliant

\*HF-Halogen Free

\*REACH Compliant

\*\*\* A company of 🖊



PERICOM Semiconductor Corporation \*\*\*

Pericom Internal Reference NO. FL3840020Z

E0-R-4-014 Rev. E

FL384WFIN1

VER. A 23-Jun-16

## **VERSION HISTORY**

Version No.	Version Date	Customer Receipt Date	Supplier Receipt Date	Description	Notes
Α	Jun.23,2016			Initial Release	

# FL384WFIN1

VER. A 23-Jun-16

#### **ELECTRICAL SPECIFICATIONS**

Item	Symbol	Specifications	Units	Notes
Nominal Frequency	Fn	38.400000	MHz	
Mode of Oscillation	MO	AT Cut-Fundamental		
Calibration Load Capacitance	CL	7	pF	
Calibration Tolerance	FL	±10	ppm	at 27°C±3°C
Operating Temperature Range	TR	-30 to +90	°C	
Frequency Stability (Frequency Deviation over the Operating Temperature Range)	F/T	±12	ppm	Reference to the Frequency at 27°C
Operating Drive Level		10	μW	
Maximum Drive Level		200	μW	
Equivalent Series Resistance	ESR	60	Ω	Max
Shunt Capacitance	C0	5	pF	Max
Aging at 25°C		±3	ppm	Max, 1st year
Storage Temperature		-55 to +125	°C	
Insulation Resistance		500	МΩ	Min

\* This product doesn't include harmful substance that stipulated by SONY SS-00259 Level 1 and S-AT2-001 Level 1 standard. RoHS Compliant (Pb - Free).

#### FL384WFIN1

VER. A 23-Jun-16

#### **RELIABILITY SPECIFICATIONS**

#### **MECHANICAL AND ENVIRONMENTAL RATINGS:**

a) FINE LEAK TEST: JESD22-A109 (Condition 1A)

b) GROSS LEAK TEST: JESD22-A109 (Condition C)

c) MOISTURE RESISTANCE: JESD22-A113

d) SHOCK: JESD22-B104 (Condition B)

e) SOLDERABILITY: (RoHS version): J-STD-002

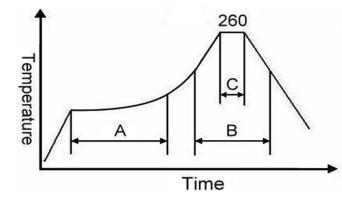
f) VIBRATION: JESD22-B103

g) SOLVENT RESISTANCE: JESD22-B107

h) RESISTANCE TO SOLDERING HEAT (RoHS version): J-STD-020D Table 5.2 Pb free devices (3 cycles max)

#### SUGGESTED IR REFLOW PROFILE

\*As per IPC-JEDEC J-STD-020D



Note:			
	Stage	Temper	

	Stage	Temperature	Time
Α	Preheat	150~200°C	60~120 Sec
В	Primary Heat	217°C	60~150 Sec
С	Peak	260°C	10 Sec

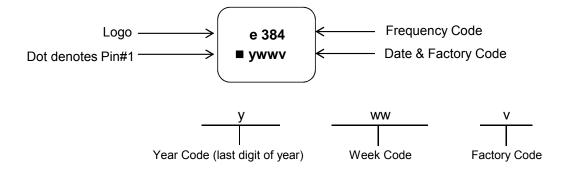
For soldering reflow profile and reliability test ratings go to: http://www.pericom.com/pdf/sre/reflow.pdf

E0-R-4-014 Rev. E Page 2

#### FL384WFIN1

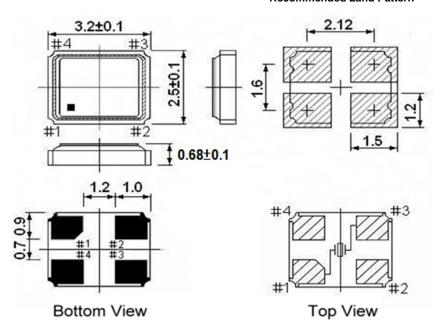
VER. A 23-Jun-16

#### **MARKING**



#### MECHANICAL DRAWINGS (Scale: None. Dimensions are in mm.)

#### **Recommended Land Pattern**



\*\* Recommended - Pin 1 & 3 : CRYSTAL Pin 2 & 4 : GND

#### Notes:

- Package drawings are for reference only, and the appearances of objects may vary.
   Actual packages are based on the real product.
- 2. The marking dot denotes Pin#1.
- 3. The position and shape of the chamfer pin may vary and are based on the real product.



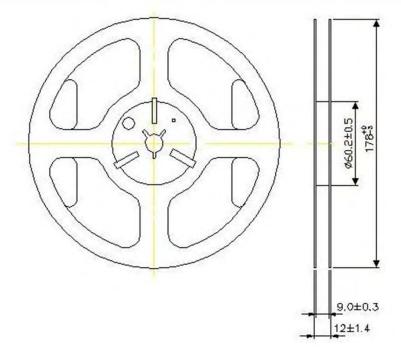
E0-R-4-014 Rev. E Page 3

# FL384WFIN1

VER. A 23-Jun-16

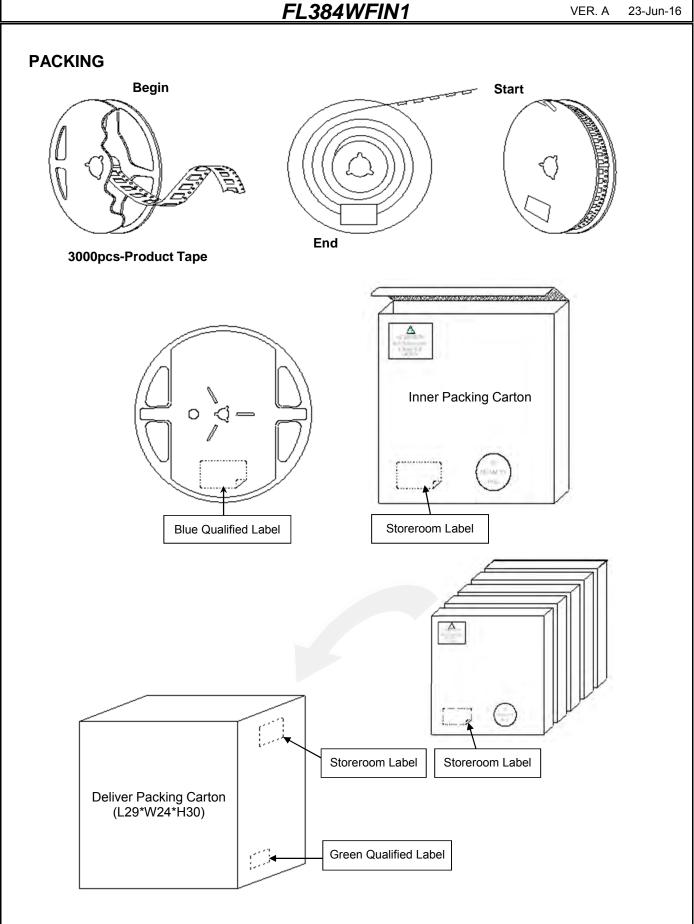
## Tape & Reel

## 



- 1. 230mm minimum leafer which consist of carrier and/or tape followed by a minimum of 160mm of empty carrier tape sealed with cover tape.
- 2. 160mm minimum trailer of empty carrier tape sealed with cover tape.

E0-R-4-014 Rev. E Page 4



E0-R-4-014 Rev. E Page 5