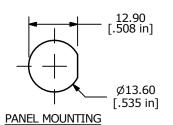
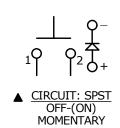
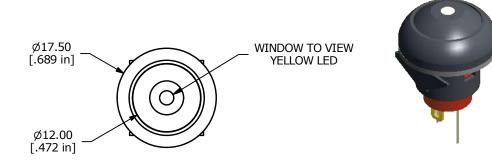
SHEET 1 OF 1







•	I FD PARAMETER	FORWARD	FORWARD VOLTAGE	LUMINOUS
-	LED PARAMETER	CURRENT	@ 20mA	INTENSITY
	UNITS	mA	V	mcd
	YELLOW	20	2.1 - 2.6	100

NOTE:

- 1. ALL DIMENSIONS IN MM [INCH]
- 2. GENERAL TOLERANCE: X.X=±0.4 X.XX=±0.25
- 3. TERMINAL NUMBERS FOR REF ONLY
- 4. CIRCUIT: SPST OFF-MOMENTARY ON
- 5. CONTACT MATERIAL: Gold over SILVER
- ▲ 6. RATING: 125mA @ 125 VAC 100mA @ 50 VDC
 - 7. ELECTRIC LIFE: 500,000 CYCLES AT FULL LOAD
 - 8. CONTACT RESISTANCE: 50 milli-OHM max. (INITIAL)
 - 9. INSULATION RESISTANCE: 1,000 MEGA-OHM min. @ 500VDC.
- 10. DIELECTRIC STRENGTH: 1,000 VAC rms.
- 11. OPERATING FORCE: 350 gf +/- 150 gf
- 12. OPERATING TEMPERATURE: -30°C TO +85°C.
- 13. CONTACT BOUNCE: 10ms MAX.
- ▲ 14. TRAVEL: 1.5mm
 - 15. PANEL THICKNESS RANGE: 1.5 4.0 mm.
 - 16. ▲ DENOTES CRITICAL PARAMETER.
 - 17. 2011/65/EU (ROHS) COMPLIANT
- ▲ 18. HARDWARE INCLUDED:
 - 1. T081100 RUBBER SEAL (1)
 - 19. SEAL RATING: IP67 AT THE FRONT PANEL

ACTUATOR: COLOR BLACK 15.10 [.594 in] SHORT LED LEAD CATHODE (-) 5.00 [.197 in] 2.80 [.110 in]]	5.00 [.197 in] 3.40 [.134 in] 5.08 [.200 in]	2.00 [.079 in] 1.20 [.047 in] EPOXY SEAL .50 [.020 in]
[.051 in]			

Е	E 22443 ADDED BOTTOM VIEW		8/12/16	MJR	
D	D 21595 CHANGE NOTE 19: IP67 WAS IP65		9/25/14	EBP	
REV	PCR NO	DESCRIPTION	DATE	BY	

THE INFORMATION CONTAINED IN THIS DOCUMENT IS PROPRIETARY TO E-SWITCH AND IS NOT TO BE COPIED OR TRANSFERRED

		E+SWITCH®			
TITLE RP8100B1M1CEBLKBLKYEL					
	SCALE 3:2	DATE 4/24/2009	DR BLR	DWG ST081042	REV E